





DOOR TYPES: residential sectional doors DOOR SIZE: doors up to 20m²

Key Benefits



Compliant to Australian and New Zealand Standard AS/NZS 60335-2-95





Transmitters communicate on multiple frequencies with encrypted rolling code. This ensures the strongest frequency is selected every time, virtually eliminating interference while providing the highest level of security.



MyQ Technology

Monitor, control and receive alert notifications on your Commander MyQ away from home. Through the use of either your Smart phone, Tablet or Computer you can monitor and control the garage door remotely. Anytime scheduling to close your garage door. Your Home, On Command.



Up to 75% less energy*

Advanced technology uses less than 1 watt of power whilst in standby mode, meeting the world's toughest energy standards.



Quiet and Powerful Motor

The powerful and fast DC motor is guiet and built to last with the strength to open any branded domestic door.



Improved Transmitter Range

Tested against other products, these transmitters have up to 18% better range which means you can start opening your garage door sooner.



Soft Start / Stop Function

Designed to ensure smooth and quiet door operation.



7 Year Warranty

Backed by a 7 year / 15,000 cycle warranty** we stand behind our products with an after sales support team that we believe are the best in the industry.



Standard Merlin Safety Features

Premium Automatic Safety Reverse

With its automatic safety function your garage door will stop and reverse automatically if obstructed going down or stop going up.



Automatic Force Sensing

Equipped with automatic force sensing, with each operation the garage door opener monitors and adjusts the force needed to open your garage door.



In case of power failure you can simply activate the manual release to open your garage door.





1 x Powerhead



2 x Premium+ Remote Control F960M



Two channel wireless wall button E138M







Protector system safety beam sensors 774AN7

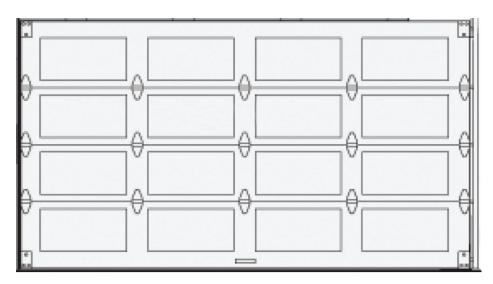
MvO Gateway 828AU

SPECIFICATIONS

- 24V DC motor with thermal overload protection
- Input voltage: 240V AC
- Rated door area up to 20m²
- Max door weight: up to 130kg
- Max peak pulling force: 1000 N
- C-rail with belt drive
- 433.92, 433.30, 434.54 MHz AM radio with Chamberlain Security + 2.0 rolling code technology
- Up to 64 memory registers
- Courtesy light: LED
- · Min headroom required: 30mm
- MyQ Technology



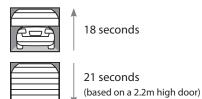




DOOR SPECIFICATIONS

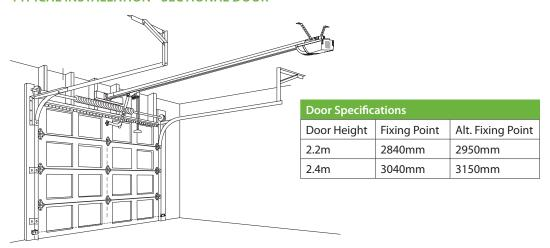
- Maximum lifting under spring tension
 20kg
- Suitable for steel and timber spring balanced doors

DOOR OPENING AND CLOSING TIMES



Door height: 3.5m, Door width: 5.7m, Total door area 20m² Single dwelling, max door weight: up to 130kg

TYPICAL INSTALLATION - SECTIONAL DOOR



OPTIONAL ACCESSORIES







Wall or visor mounted three channel transmitter E943M



Wall or visor mounted single channel transmitter E940M



3 channel mini transmitter E945M



Wireless keypad E840M

CHAMBERLAIN

The World's Largest Manufacturer of Garage Door Openers

Australia Phone: 1800 638 234 **Fax:** 1800 888 121 **Web:** gomerlin.com.au **New Zealand Phone:** 0800 653 667 **Fax:** 0800 653 663 **Web:** gomerlin.co.nz

™ Trademark of The Chamberlain Group, Inc. ® Registered Trademark of the Chamberlain Group, Inc. © 2016 The Chamberlain Group, Inc.